





Published: March 31, 2024

Citation: Hirzel J, Undurraga P, et al., 2024. Durum Wheat Production and Soil Chemical Properties in Response to Three Biannual Rotation Cycles with Residue Incorporation, Medical Research Archives, [online] 12(3). https://doi.org/10.18103/mra.v 12i3.5154

Copyright: © 2024 European Society of Medicine. This is an open-access article distributed under the terms of the Creative Commons Attribution License, which permits unrestricted use, distribution, and reproduction in any medium, provided the original author and source are credited. **DOI**

<u>https://doi.org/10.18103/mra.v</u> 12i3.5154

ISSN: 2375-1924

RESEARCH ARTICLE

Durum Wheat Production and Soil Chemical Properties in Response to Three Biannual Rotation Cycles with Residue Incorporation

Juan Hirzel^{1*}, Pablo Undurraga¹, Carola Vera¹ and Iván Matus¹

¹Instituto de Investigaciones Agropecuarias, INIA Quilamapu, Av. Vicente Méndez 515, Chillán, Chile.

*Corresponding author: jhirzel@inia.cl

ORCID 0000-0002-2710-987X

ABSTRACT

Crop rotations incorporating residues generates benefits in productivity and a better efficiency of resources. However, the incorporation of residues in high quantities is not a common practice, given the lack of comprehension of farmers of the effects on the following crop. This experiment was carried out in an Andisol soil in south-central of Chile. Three biannual rotation cycles (canola-durum wheat and bean-durum wheat) with four levels of residue incorporation (0%, 50%, 100% and 200%) were evaluated on the evolution of grain yield and production of durum wheat residues, and on chemical properties of the soil at the end of the three cycles. The results indicated that pre-cultivation affected the grain yield and residue production of durum wheat, highlighting the positive effect of the bean. In soil, a higher concentration of available N and exchangeable Ca, Mg and K was obtained in the bean-durum wheat rotation, and a higher concentration of available S in the canoladurum wheat rotation. By increasing the dose of waste, an increase in the concentrations of exchangeable Ca, Mg and K was achieved. Finally, the chemical properties of the soil presented positive and negative correlations associated with the management of liming, fertilization and nutrients mostly present in the incorporated waste. This study helped to validate that the continuous incorporation of the residues produced within the rotations in this volcanic soil contributes to the improvement of some of its chemical properties with no effect of yield of the durum wheat crop.

Introduction

The production of cereals such as bread wheat, rice, corn and durum wheat is of utmost importance for the world's diet ¹⁻³. For durum wheat, quality requirements in the pasta industry have generated higher production costs ⁴, therefore those production systems that allow increasing yield could contribute to a better profit ⁵. These systems include, for example, crop rotation and residues management as a source of carbon and nutrient recycling for the soil-plant system ³. In this regard, several authors have shown that conservation practices in crop rotation management have allowed increased yields and production of residues for nutrient recycling 6-8, as well as improving chemical and physical properties of the soil 9-11. On the other hand, the incorporation of residues contributes to reduce CO₂ emissions and mitigate the effect of greenhouse gases ¹². However, the use of crop residues in agriculture can generate uncertainties that limits its use, such as; effects on the availability of nitrogen (N) or other nutrients for the following crop 13-16; possible physical limitations for soil preparation and difficulty in establishing the next crop within a rotation 17. One of the practices that facilitates the decomposition of residues in the soil is crop rotation, since it allows time windows between the incorporation of residues from the recently harvested crop and the planting of the next crop. Furthermore, this practice allows more soil microbial biodiversity and at the same time adding the natural capacity of the soil system to achieve the decomposition of waste 18-19.

Durum wheat area worldwide occupies around 16,000,000 hectares ¹⁹, while in Chile this area corresponds to 23,120 hectares ²⁰. The global average grain yield under irrigated conditions is around 6.2 Mg ha⁻¹, while in Chile this yield is 6.8 Mg ha⁻¹ ¹⁹⁻²⁰. Regarding the effect of crop rotations on durum wheat yield, Lenseen ⁴ indicated that the durum wheat - canola (Brassica napus L.) - durum wheat - pea (Pisum sativum L.) rotation under rainfed conditions presented a yield between 2.03 to 2.06 Mg ha⁻¹ as an average of 4 years, with differences between years associated with the difference in rainfall, which was similar to the yield obtained by durum wheat in monoculture condition. Woźniak ³ indicated that for a 3-year rotation in rainfed conditions with cropping sequences that included only cereals or pea crops, the yield of durum wheat was improved by the inclusion of the pea crop, and these yields fluctuated between 2.33 to 3.51 Mg ha⁻¹ (37% higher on average when peas cultivation was included in the rotation). Hirzel ²¹ indicated that under irrigation conditions and conventional agriculture in volcanic soils, the grain yield of durum wheat fluctuated between 8.0 and 9.0 Mg ha⁻¹, highlighting the importance of irrigation to improve productivity.

Soil conservation practices adding residues in different crop rotation systems are becoming more used worldwide, but these can generate uncertainty regarding the results on the following crops yield. On the other hand, the consumption of pasta in people's diets is of great importance worldwide, both for its low price and for its nutritional value, highlighting mainly carbohydrates and proteins of plant origin. In addition, durum wheat is a cereal with the highest protein content in the human diet.

We hypothesize that incorporation of residues in different doses within two crop rotations allows a steady yield of the durum wheat crop and at the same time improve the soil chemical properties. The objective of this work was to evaluate the effect on durum wheat production and chemical properties of the soil at the end of the three biannual crop rotation cycle of canola-durum wheat and beandurum wheat under four levels of annual residues incorporation (0%, 50%, 100% and 200%).

Material and methods

The experiment was conducted from 2016 to 2022 in soil is volcanic (Melanoxerand) ²² with moderate effective depth (0.45 to 0.60 m) of the Santa Rosa Experimental Station, INIA-Quilamapu, Chillán, Chile (36°31' S; 71°54' W). The climate is temperate Mediterranean characterized by a hot, dry summer and cold, wet winter. The mean temperature was 12.8, 13.2, 13.5, 13.4, 14.3 and 13.2 °C for the 2016-2017, 2017-2018, 2018-2019, 2019-2020, 2020-2021, and 2021-2022 Precipitation seasons, respectively. was in winter and concentrated spring and corresponded to 605, 563, 730, 460, 576 and 920 mm, while the evaporation was 1023, 1041, 990, 980, 1060, and 966 mm for the 2016-2017, 2017-2018, 2018-2019, 2019-2020, 2020-2021, and 2021-2022 seasons, respectively.

EXPERIMENT MANAGEMENT

The design of this long-term experiment consisted of biannual rotations combining two crops: beandurum wheat and canola-durum wheat, in which residues of the previous crop have been incorporated at levels of 0%, 50%, 100%, and 200%; the basic design has been maintained over time. The present article focuses on grain yield and residue production of the durum wheat as the second crop in each biannual rotation (2017-2018; 2019-2020, and 2021-2022 season), and on the soil chemical properties ending evaluation period (2022 year). Lime was applied at the rate of 3,000 kg ha⁻¹ before start of the biannual rotations in April 2016 to correct soil acidity (Table 1). There were two previous crops before the durum wheat crop: 1) canola (*Brassica napus* L.) crop and 2) bean (*Phaseolus vulgaris* L.) crop. The experimental unit for each crop rotation (bean-durum wheat and canola-durum wheat) that had 40 m long and 14 m wide (560 m^2) plot with 0.7, 0.7, and 0.2 m interrow spacing for the bean, canola, and wheat crops, respectively, and the plot was divided into four split-plots 20 m long and 7 m wide (140 m^2) for the incorporation of each residue level (0, 50, 100 and 200%). So, the total experimental area was 4,480 m² and included two crop rotations and four replicates.

The sowing and harvesting dates during the 3 cycles of biannual rotation for each crop are presented in Table 2. Canola 'Eminem-von Baer' was used in the first two seasons and 'Imminent-SIS' (a new hybrid with better yield potential for the study area) was used in the thirst season, and the seed rate in each season was 30 kg·ha-1. Irrigation was applied at the flowering stage. Total weed control was carried out with the herbicide propisochlor (Proponit 720 EC) at 1.44 kg a.i.·ha⁻¹, and disease control was not necessary. Nitrogen, P (P₂O₅), and K (K₂O) fertilization rates were 160, 120, and 80 kg ha⁻¹, respectively. Both P and K were applied 100% at sowing, while N was applied 50% at sowing and the remaining 50% at the 60% crop cover stage. Fertilizer sources were urea, triple superphosphate, and potassium chloride. In addition, Mg, S, Zn, and B were applied at rates of 30:33:4:2 kg ha⁻¹ before sowing with magnesium sulfate, zinc sulfate, and calcium borate fertilizers based on soil chemical properties (Table 1).

The bean crop 'Zorzal-INIA' was used in the first rotation cycle, while the second and third rotation cycle was sown with 'Torcaza-INIA' (a new cultivar with better yield potential for the study area). The seed rate was 120 kg·ha⁻¹ in the three seasons. Irrigation was applied at the flowering stage. Total weed control was carried out with the herbicide fomesafen (Flex: 25%) at 0.25 kg a.i.·ha⁻¹ at the first trifoliate leaf, and disease control was not necessary. The N, P (P₂O₅), and K (K₂O) fertilization rates were 60, 60, and 60 kg ha⁻¹, respectively.

Nitrogen, P, and K were applied 100% at sowing, and fertilizer sources were urea, triple superphosphate, and potassium chloride. In addition, Mg, S, Zn, and B were applied at rates of 30:33:4:2 kg ha⁻¹ before sowing with magnesium sulfate, zinc sulfate, and calcium borate fertilizers based on soil chemical properties (Table 1).

The durum wheat crop 'Queule-INIA' was sown during the three cycles of rotation. The seed rate was 220 kg·ha⁻¹ in each season. Irrigation was applied at the booting, heading, and milk to dough stages. Total weed control was carried out with Propisochlor (Proponit 720 EC) at 432 g a.i.·ha-1, and flumiozaxin (Pledge 50 WP) at 25 g a.i.·ha-1 at the pre-sowing stage, and tritosulphuron at 50 g a.i.·ha⁻¹ with dicamba at 100 g a.i.·ha⁻¹ (Arrat), metsulphuron-methyl (Aliado) at 4.8 g a.i.·ha-1, at the tillering stage, and disease control was not necessary. Nitrogen, P (P_2O_5), and K (K_2O) fertilization rates were 240, 120, and 120 kg ha-1, respectively, based on soil chemical properties (Table 1). Phosphorous and K were applied 100% at sowing, while N was applied 15%, 45%, and 40% at the sowing, tillering, and flag leaf stages. Fertilizer sources were urea, triple superphosphate, and potassium chloride. Based on the soil chemical analysis (Table 1), Mg, S, Zn, and B were applied at rates of 30:33:4:2 kg ha⁻¹ before sowing in all crops with magnesium sulfate, zinc sulfate, and calcium borate fertilizers.

Once the three crops were harvested, residues were incorporated at levels of 0%, 50%, 100%, and 200% during May, in each year in the same experimental unit. The treatment with application and incorporation of 200% of the residue was considered as an alternative to recycle residues from areas where the time window or soil moisture conditions do not allow incorporation. In addition, it allows to evaluate the effect of a high dose of carbonated residues on the chemical properties of the soil. The machinery used to grind and incorporate residues was a displaceable mulcher (Tornado 310, Maschio Gaspardo, Campodarsego, Italy) and a compact disk harrow (Rubin 9, Lemken GmbH and Co. KG, Alpen, Germany), respectively.

Parameters	Value			
Clay (%)	16.7			
Silt (%)	44.6			
Sand (%)	38.7			
Bulk density (g cm ⁻³)	1.00			
pH (soil:water 1:5)	5.52			
Organic matter (g kg ⁻¹)	109.2			
EC (dS m ⁻¹)	0.11			
Available N (mg kg ⁻¹)	54.1			
Olsen P (mg kg ⁻¹)	21.3			
Exchangeable K (cmol _c kg ⁻¹)	0.54			
Exchangeable Ca (cmolc kg ⁻¹)	4.20			
Exchangeable Mg (cmol _c kg ⁻¹)	0.36			
Exchangeable Na (cmol _c kg ⁻¹)	0.08			
Exchangeable Al (cmol _c kg ⁻¹)	0.12			
Available S (mg kg ⁻¹)	23.5			

 Table 1. Soil chemical properties at the 0-0.2 m soil depth before initiating the crop rotation experiment (year 2016). Methods used are described in the text.

EC: electrical conductivity; N: nitrogen; P: phosphorus; K: potassium; Ca: calcium; Mg: magnesium; Na: sodium; Al: aluminum; S: sulfur.

Cycle of		Rotation bean-du	rum wheat	Rotation canola-durum wheat				
rotation	Crop	Sowing date	wing date Harvest date		Sowing date	Harvest date		
First	С	May 15 th	February 5 th	В	October 17 th	February 26 th		
		2016	2017		2016	2017		
	DW	July 15 th	January 20 th	DW	July 15 th	January 20 th		
		2017	2018		2017	2018		
Second	С	May 25 th	January 15 th	В	October 27th	February 28 th		
		2018	2019		2018	2019		
	DW	July 10 th	January 22 th	DW	July 10 th	January 22 th		
		2019	2020		2019	2020		
Third	С	August 31 th	January 25 th	В	November	March 11 th		
		2020	2021		10 th 2020	2021		
	DW	July 12 th	January 15 th	DW	July 12 th	January 15 th		
		2021	2022		2021	2022		

C, canola

B, bean

DW, durum wheat

DURUM WHEAT YIELD AND RESIDUE PRODUCTION

The plots were harvested manually at grain maturity and threshed with a stationary thresher. Plant samples were collected from a 2.1 m^2 plot area and separated as grain and aerial residue. Grain and tissue samples were oven-dried at 70 °C for 72 h.

SOIL ANALYSIS

At the beginning of the experiment, composite samples of 0 to 20 cm soil depth were collected manually from throughout the experiment as an initial soil characterization sample. All samples were air-dried and sieved (2 mm mesh). Soil pH was determined in 1:2.5 soil:water extracts. Soil organic C was established by Walkley-Black wet digestion ²³. Soil inorganic N (NO₃-N and NH₄-N) was extracted with 2 M KCl and determined by colorimetry segmented with a flux spectrophotometer (autoanalyzer, Skalar Analytical BV, Breda, The Netherlands). Soil extractable P was 0.5 M NaHCO3 (Olsen P) by the molybdate-ascorbic acid method. Exchangeable Ca, Mg, K, and Na were determined by 1 M NH₄OAc extraction followed flame by spectroscopy: absorption (Ca and Ma) and emission (K and Na). Soil exchangeable Al concentration was obtained with 1 M KCl extraction by absorption spectroscopy. Sulfur (SO42-) was determined with calcium phosphate 0.01 M and turbidimetry. Ending season 2021-2022 (May of 2022) composite

samples were collected manually from the 0-20 cm soil depth for each treatment and replicate and were analyzed by the methodologies described above.

EXPERIMENTAL DESIGN AND STATISTICAL ANALYSIS

The experimental design was a split plot in which the main plot was the previous crop (two crops) and the split plot was the residue level (four levels) with four replicates. Grain yield and residue production of the durum wheat crop was analyzed as an effect of each two-year rotation (3 cycles), while soil chemical properties were analyzed at the end of the three rotation cycles. Results were analyzed by ANOVA and Tukey's test (p = 0.05) using the SAS PROC MIXED Model procedure ²⁴. For the significant interactions, contrast analysis was used to compare the treatment effects separately (p =0.05). In addition the Pearson correlation was used for determinate the relationships between the soil chemical properties at the finish of the evaluation time.

Results

The analysis for grain yield (Table 3) indicated the significant effect of crop rotation, and the year*crop rotation interaction, therefore we focused on the interaction (Figure 1), which indicated that crop rotation only had an effect in the first two rotation cycles, where the highest grain yield was obtained after bean, with an average rise of 22.3% compared to the canola as a precrop. For residue production, the values fluctuated between 5.73 and 7.82 Mg ha⁻¹ (Figure 2), with a significant effect of the year, crop rotation and the interaction between both sources of variation (Table 3), therefore the analysis focused on this interaction (Figure 2). The pre-cultivation for the biannual rotations only had a significant effect on the production of residues in the second evaluation cycle, where the highest value was obtained after the bean cultivation (12.1% higher compared to the use of canola as a pre-crop).

For soil properties at the end of three crop rotation cycles, there was an effect of rotation on available N, P and S, and exchangeable Ca, Mg and K (p<0.01) (Table 4). The level of residue significantly affected the concentrations of exchangeable Ca, Mg and K (p<0.01). The interaction between crop rotation and residue level affected the concentrations of available P (p<0.01)

and exchangeable K (p<0.05), so these nutrients were analyzed as an effect of the interaction.

The use of the canola-durum wheat rotation increased the concentration of available S in the soil (p<0.05), while the bean-durum wheat rotation increased the concentrations of available N and exchangeable Ca and Mg (p<0.05) (Table 5).

Increasing doses of residue had a directly proportional effect on the concentrations of exchangeable Mg (R = 0.35, data not shown) and K (R = 0.59, data not shown), while for the concentration of exchangeable Ca there was a directly proportional effect of the residue level only up to the 100% dose (R = 0.43, data not shown) (Table 6).

The crop rotation*residue level interaction (Table 7) indicated that for the canola-durum wheat rotation there was a decrease in the contraction of available P with the highest dose of residue (p < 0.05), while for the exchangeable K there was an increase with the 100% residue dose, surpassing the control without residue application (p < 0.05). For the beandurum wheat rotation, the use of increasing doses of residue allowed an increase in both available P (R = 0.55, data not shown) and exchangeable K (R = 0.57, data not shown) (Table 7). For the available P, the highest value was obtained with the 200% residue dose, surpassing only the control (p < 0.05), while for the exchangeable K, the highest value was obtained with the 200% residue dose, surpassing the control and the 50% dose (p < 0.05).

The correlation and significance analysis of the soil chemical properties (Table 8) indicated that pH correlated positively with exchangeable Ca, Mg and K, and negatively with organic matter (OM), available N, P and S, and exchangeable Al. Organic Matter correlated positively with available P and exchangeable Al. Available N presented positive correlation with exchangeable Ca, Mg and K, and negative correlation with available S. Available P presented positive correlation with exchangeable AI and available S. Exchangeable presented correlation Ca positive with exchangeable Mg and K, and negative with both exchangeable AI and available S. Exchangeable Mg presented positive correlation with exchangeable Κ and negative with both exchangeable AI and available S. Finally exchangeable Al presented positive correlation with available S.

Table 3. Significance testing for the	wheat grain yield and re	esidue production as affected by two crop
rotations with four residue incorporat	ion levels.	
Fuente de variación	Grain Yield	Residue production

Fuente de variación	Grain Yield	Residue production
Year (Y)	0.25	< 0.01
Crop Rotation (CR)	< 0.01	0.05
Residue Level (RL)	0.09	0.59
Interaction Y * CR	< 0.01	0.02
Interaction Y * RL	0.55	0.87
Interaction CR * RL	0.77	0.80
Interaction Y * CR * RL	0.64	0.87

Table 4. Significance testing for the soil chemical properties as affected by two crop rotations with four residue incorporation levels after six year of evaluation.

Soil properties	Crop rotation (CR)	Residue level (R)	$CR \times R$ Interaction
рН	0.70	0.13	0.91
Organic matter	0.91	0.27	0.65
Available N	< 0.01	0.92	0.28
Available P	< 0.01	0.71	< 0.01
Exchangeable Ca	< 0.01	< 0.01	0.12
Exchangeable Mg	< 0.01	< 0.01	0.10
Exchangeable K	< 0.01	< 0.01	0.04
Exchangeable Na	0.14	0.24	0.66
Exchangeable Al	0.62	0.09	0.65
Available S	< 0.01	0.16	0.26

Table 5. Soil chemical properties as affected by two crop rotations, as average of four residue incorporation levels.

Soil properties	Canola – durum wheat	Bean – durum wheat		
рН	6.00 a	5.99 a		
OM, g kg ⁻¹	82.3 a	81.8 a		
Available N, mg kg ⁻¹	10.3 b	17.7 a		
Available P, mg kg ⁻¹	17.2 a	14.4 b		
Exchangeable Ca, cmol+ kg ⁻¹	3.49 b	5.15 a		
Exchangeable Mg, cmol+ kg ⁻¹	0.37 b	0.48 a		
Exchangeable K, cmol+ kg ⁻¹	0.42 b	0.49 a		
Exchangeable Na, cmol+ kg ⁻¹	0.06 a	0.07 a		
Exchangeable Al, cmol+ kg ⁻¹	0.05 a	0.05 a		
Available S, mg kg ⁻¹	46.0 a	28.7 b		

Different letters in the same row indicate differences between crop rotations as an average of the four residue incorporation levels according to Tukey's test (p < 0.05).

Table 6. Soil chemical properties as affected by four residue level, as average of two crop rotations.

Soil properties	,	Residue level (%)				
	0	50	100	200		
рН	5.94 a	5.98 a	6.03 a	6.04 a		
OM, g kg ⁻¹	80.1 a	78.1 a	82.3 a	87.7 a		
Available N, mg kg ⁻¹	13.8 a	13.8 a	13.6 a	14.9 a		
Available P, mg kg ⁻¹	16.0 a	16.5 a	15.5 a	15.3 a		
Exchangeable Ca, cmol+ kg ⁻¹	3.63 b	4.29 ab	4.98 a	4.39 ab		
Exchangeable Mg, cmol+ kg ⁻¹	0.39 b	0.39 b	0.45 ab	0.48 a		
Exchangeable K, cmol+ kg ⁻¹	0.37 c	0.42 bc	0.50 ab	0.54 a		
Exchangeable Na, cmol+ kg ⁻¹	0.06 a	0.07 a	0.05 a	0.06 a		
Exchangeable Al, cmol+ kg ⁻¹	0.07 a	0.05 a	0.04 a	0.04 a		
Available S, mg kg ⁻¹	41.8 a	37.3 a	35.5 a	34.6 a		

Different letters in the same row indicate differences between residue incorporation levels as an average of two crop rotations according to Tukey's test (p < 0.05).

Table 7. Soil Phosp	phorous and Potassium as aff	ected of the interaction crop rotation and residue level.
Crop rotation	Soil properties	Residue level (%)

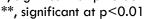
Crop rotation	Soil properties	Residue level (%)					
		0	50	100	200		
Canola —	Available P, mg kg ⁻¹	19.5 a	19.4 a	15.9 ab	14.0 b		
Durum wheat	Exchangeable K, cmol+ kg ⁻¹	0.35 b	0.42 ab	0.47 a	0.45 ab		
Bean —	Available P, mg kg ⁻¹	12.5 b	13.5 ab	15.0 ab	16.6 a		
Durum wheat	Exchangeable K, cmol+ kg ⁻¹	0.40 c	0.42 bc	0.52 ab	0.62 a		

For each crop rotation different letters in the same row indicate differences between residue incorporation levels according to Tukey's test (p < 0.05).

Table 8. The Pearson's correlation for the soil chemical properties at the finish of the experimental time (n = 32).

Soil chemical propety	ОМ	Ν	Р	Ca	Mg	К	Να	AI	S
рН	-0,38*	-0.34	-0.48**	0.43*	0.42*	0.36*	-0.03	-0.92**	-0.56**
ÔM		0.32	0.41*	-0.02	0.08	-0.08	0.07	0.36*	0.17
Ν			-0.14	0.40*	0.57**	0.37*	0.18	0.10	-0.36*
Р				-0.29	-0.34	-0.11	0.07	0.61**	0.67**
Ca					0.76**	0.60**	0.11	-0.44*	-0.79**
Mg						0.75**	0.08	-0.47**	-0.75**
K							-0.001	-0.40*	-0.54**
Na								0.04	-0.23
Al									0.62**

OM, organic matter N, available nitrogen P, available phosphorous Ca, exchangeable calcium Mg, exchangeable magnesium K, exchangeable potassium Na, exchangeable sodium Al, exchangeable aluminium S, available shulpur *, significant at p<0.05



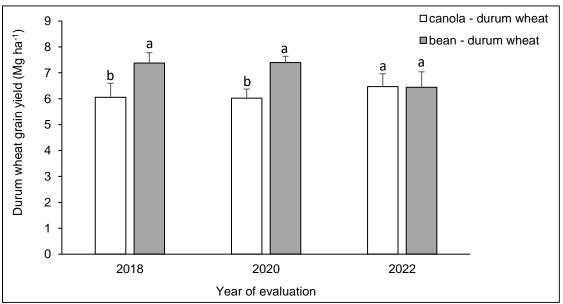


Figure 1. Durum wheat grain yield during three cycles of two biannual crop rotations (after of canola or bean).

Different letters above the bars indicate differences in the same year of evaluation according to Tukey's test (p < 0.05). Whiskers correspond to the standard error for each bar.

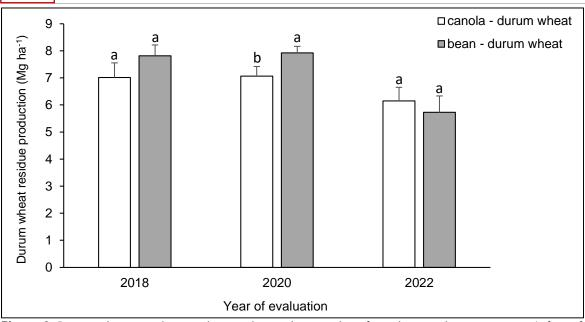


Figure 2. Durum wheat residue production during three cycles of two biannual crop rotations (after of canola or bean).

Different letters above the bars indicate differences in the same year of evaluation according to Tukey's test (p < 0.05). Whiskers correspond to the standard error for each bar.

Discussion

Medical

Research

Archives

The soil used in this study (Table 1) presented an adequate level of fertility for the cultivation of durum wheat, except for its acidity, which was corrected with the liming applied prior to the first planting cycle. The sowing and harvest dates of durum wheat cultivar were accordingly of the study area (Table 2), and with similar yields as indicated by Hirzel and Matus ⁷ obtained in the same area (5.38 to 7.65 Mg ha⁻¹) (Figure 1) but slightly lower compared with another productive areas in Chile ²¹.

The effect of bean as a pre-crop on grain yield compared to canola can be explained by the benefits of legumes on the contribution to the soil of compounds of lower molecular weight that contribute to increase the microbial biomass $^{25-28}$, as well as for the contribution of nutrients for the following crop $^{29-31}$. In the case of durum wheat, Woźniak et al. ³ also reported a positive effect of including a legume in the rotation (pea crop), with a 37% increase in yield compared to rotations with only cereals.

In our experiment, a positive effect of bean cultivation would have been expected in the three rotation cycles, however the different climatic condition of the last season, with more precipitation and less evaporation, and evapotranspiration (gas exchange) may have decreased the productivity of durum wheat cultivation ¹⁹.

The production of residues also had a beneficial effect of the use of beans as pre-cultivation, but only in the second cycle. The absence of differences in the first and third rotation cycle can be explained by a shorter chronological cultivation time between sowing and harvest during these two cycles, decreasing on the one hand the production of carbohydrates and also the location of these in the residue ¹⁹, masking the positive effect of using bean as pre-culture.

In general, the use of different crop rotations in our experiment generated production differences in durum wheat, highlighting the use of the legume (bean) as a pre-crop, which has been reported by several authors ^{3-5,30,32}. The incorporation of different levels of residues in our experiment had no effect on the production of durum wheat, different from papers of this and other plant species ^{4,33-34}.

In relation to the chemical properties of the soil, the bean-durum wheat rotation generated a positive effect on the available N and exchangeable Ca and Mg, which is attributed to the biological fixation of N from the bean and additional contribution of N to the soil ^{31,35-37}, as well as the lower nutrient extraction of this species associated with its lower biomass production compared to cultivation of canola ^{17,38}. The canola-durum wheat rotation generated a higher concentration of available S, which is associated with the extraction capacity of this nutrient from the soil by canola and

the subsequent contribution with the decomposition of its roots ^{17,39}.

Sarker et al. ³³ found that residue incorporation of canola in crop rotations with wheat, stimulated the mineralization of soil organic matter, with an increase in available S. In general, the concentration of available S at the end of the three rotation cycles was greater than the initial value, associated with the fertilization and the entry of residues into the soil. The highest dose of residue had an effect only on some of the chemical properties of the soil (exchangeable Ca, Mg and K), associated with the nutritional composition of these residues, in which the contribution of these cations stands out given the allometric distribution of Ca, K and Mg towards bean and canola residues ³⁹⁻⁴⁰. The absence of differences in the concentration of available N, P and S can be explained by the lower contribution of these nutrients in bean and canola residues ³⁹⁻⁴⁰, as well as by organizational processes or immobilization of these nutrients associated with the contribution of carbon with the residue ⁴¹⁻⁴². At the same time, the volcanic soil in which this experiment was carried out has a high P fixation capacity, which reduces the possibility of increasing the concentration of available P ^{39,43}. Regarding OM, a significant increase would have been expected with the use of a higher dose of residue, however the annual contribution of carbon (C) with the input of residue is low in relation to the high OM content of this soil, therefore requires many years of organic carbon application to generate changes in the OM content ^{10,44}. As a general condition of the soil in which this experiment was carried out, a decrease in the OM content was observed with respect to the initial value, which can be explained by the performance of traditional tillage, environmental conditions, irrigation management and nitrogen fertilization, which favor the soil C mineralization process.

The interaction of crop rotation and residue level affected in a different way the concentration of available P in the soil, with an increase in concentration when using the highest dose of residue in the bean-durum wheat rotation, which is associated with the P content in the residue and its mineralization in the soil. This was also observed with the lowest doses of residues but was not statistically significant. For the canola-durum wheat rotation the result was different, with a decrease in available P when using the highest dose of residue, which can be explained by the immobilization of the applied P associated with the greater mass of C incorporated into the soil with the higher dose 33,39. However, in general, a higher concentration of available P was achieved in the canola-durum

wheat rotation, associated with the greater contribution of P with the mass of canola residue 17,38 and the distribution of P towards canola residue (51%) ⁴⁵. In relation to the exchangeable K, in both rotations an increase was obtained with the addition of higher doses of residue, however the dose of residue that achieved the highest concentration in the soil was different in both rotations. For the canola-durum wheat rotation there was an erratic effect between the doses of 100 and 200% of residue, having expected a higher concentration of exchangeable K with the use of the highest dose of residue, associated with the contribution of this nutrient with the residues incorporated for 6 years of rotation $^{39-40}$.

Regarding the correlations between chemical properties of the soil, it is normal to expect a positive correlation between pH and exchangeable Ca, Mg and K (basic reaction cations), given the effect of decreasing H⁺ protons by increasing the pH with the liming carried out at the beginning of the year, and with the consequent replacement of these protons in the cation exchange sites ^{39,46-47}. At the same time, it was also expected to find a correlation between negative pН and exchangeable Al, due to the effect explained above. The increase in soil pH generates a greater oxidation potential and with it, a decrease in available S associated with mineralization processes and subsequent leaching, as well as immobilization processes in the microbial biomass whose activity is benefited by increases in pH ³⁹. Positive correlations between exchangeable basic reaction cations were also expected in this experiment, given their contribution with liming, annual fertilization, and the input of residues with high recycling of cations ^{39-40,46-47}. At the same time, a negative correlation between basic reaction cations and exchangeable Al was also expected. The practice of liming or application of basic reaction nutrients stimulates both greater microbial biomass activity and oxidation of soil OM, which is why a negative correlation between pH and OM was expected ^{39,48}. Thomas et al. ⁴⁹ also reported negative correlation (R = -0.88, p<0.01) between pH and organic C of a Luvisol soil from the semiarid zone of southern Australia. For available N, a positive correlation was observed with the exchange bases Ca, Mg and K, as well as the addition of these bases with liming and fertilization stimulates greater bacterial activity in the soil with greater OM mineralization and supply of N³⁹. OM is a source of P reserve in the soil, which explains a positive correlation. In the same way, a positive correlation between OM and exchangeable Al was expected, given that in volcanic soils like the one used in this study, alumino-allophane and aluminoallophane-humic compounds are formed, capturing carbon in the aluminum present in the amorphous clays of the soil 39,43,50. On the other hand, Takahashi and Dahlgren ⁴³ have also described the relationship between P and Al found in this experiment, explained by the chemical interactions between both elements. The relationship found between available P and S can be explained by its structural role in soil OM and its subsequent mineralization ^{39,48}. The negative correlation between the exchange bases Ca, Mg and K with the available S can be explained by the increase in soil pH (increase in the concentration of bases) and its effect on the lower availability of S, previously explained. Finally, the positive relationship between exchangeable Al and available S can be explained by the structural role of both elements in soil OM, and their subsequent availability through chemical or biological processes such as pH change and mineralization, as well as by the adsorption of S-SO42- on Al oxides 39,48

Conclusion

The pre-crop used in each biannual rotation affected the grain yield and residue production of durum wheat in interaction with the rotation cycle, highlighting the positive effect of bean in a few of these cycles. However, the level of residue incorporated did not affect the production of grain or residue of durum wheat. On the other hand, some chemical properties of the soil were affected by the crop rotation and the level of residue after the three biannual rotation cycles, highlighting a higher concentration of available N and exchangeable Ca, Mg and K in the bean-durum wheat rotation, and a higher concentration of available S in the canola-durum wheat rotation. In general, by increasing the residue dose, a directly proportional increase was achieved in the concentrations of exchangeable Ca, Mg and K. In turn, the concentrations of available P and exchangeable K showed interaction with the crop rotation and the level of residue highlighting an opposite effect of the residue level on the available P in each rotation, with an increase in concentration with increasing the dose of residue in the bean-durum wheat rotation and a decrease in concentration in the canoladurum wheat rotation. Finally, the chemical properties of the soil presented positive and negative correlations associated with the management of liming, fertilization and nutrients mostly present in the incorporated waste.

Acknowledgements

We acknowledge the support of the Instituto de Investigaciones Agropecuarias (INIA) of Chile.

References

- Erenstein O, Jaleta M, Mottaleb KA, Sonder K, Donovan J, Braun HJ. Global Trends in Wheat Production, Consumption and Trade. In: Reynolds, M.P., Braun, HJ. (eds) Wheat Improvement. Springer, Cham. 2022. https://doi.org/10.1007/978-3-030-90673-3_4
- Farooq A, Farooq N, Akbar H, Hassan Z, Gheewala SH. A Critical Review of Climate Change Impact at a Global Scale on Cereal Crop Production. Agronomy 2023; 13, 162; https://doi.org/10.3390/agronomy1301016 2.
- Woźniak A, Nowak A, Gawęda D. The Effect of the Three-Field Crop Rotation System and Cereal Monoculture on Grain Yield and Quality and the Economic Efficiency of Durum Wheat Production. Pol. J. Environ. Stud. 2021;30:5297-5305. DOI: 10.15244/pjoes/134640.
- Lenssen AW, Sainju UM, Allen BL, Stevens BW, Jabro JD. Diversified crop rotation and management system influence durum yield and quality. Agronomy Journal 2020;112:4407-4419. DOI: 10.1002/agj2.20311.
- Calzarano F, Stagnari F, D'Egidio S, Pagnani G, Galieni A, Di Marco S, Metruccio EG, Pisante M. Durum Wheat Quality, Yield and Sanitary Status under Conservation Agriculture. Agriculture 2018;8, 140; doi:10.3390/agriculture8090140.
- Dobermann A, Arkebauer T, Cassman K, Drijber R, Lindquist J, Specht J, Walters D, Yang H, Miller D, Binder D, Teichmeier G, Ferguson R, Wortmann C. "Yield potential and optimal soil productivity in irrigated corn systems of the north-central USA". Annual Report to the Fluid Fertilizer Foundation on grant. Department of Agronomy and Horticulture, University of Nebraska, USA. 2023.
- Hirzel J, Matus I. Effect of soil depth and increasing fertilization rate on yield and its components of two durum wheat varieties. *Chilean J. Agric. Res.* 2013;73:55-59.
- Huynh HT, Hufnagel J, Wurbs A, Bellingrath-Kimura SD. Influences of soil tillage, irrigation and crop rotation on maize biomass yield in a 9-year field study in Müncheberg, Germany. *Field Crops Res.* 2019;241, 107565.
- Chen Z, Wang Q, Wang H, Bao L, Zhou J. Crop yields and soil organic carbon fractions as influenced by straw incorporation in a ricewheat cropping system in southeastern Chine. *Nutrient Cycling Agroecosystems* 2018;112:61-73.
- De Cárcer PS, Sinaj S, Santonja M, Fossati D, Jeangros B. Long-term effects of crop

succession, soil tillage and climate on wheat yield and soil properties. Soil Till. Res. 2019; 190:209-219.

https://doi.org/10.1016/j.still.2019.01.012

- 11. Hiel M, Barbieux S, Pierreux J, Olivier C, Lobet G, Roisin C, Garré S, Colinet G, Bodson B, Dumont B. Impact of crop residue management on crop production and soil chemistry after seven years of crop rotation in temperate climate, loamy soils. PeerJ 2018; 6, e4836.
- Paterson KC, Cloy JM, Rees RM, Baggs EM, Martineau H, Fornara D, Macdonald AJ, Buckingham S. Estimating maximum finefraction organic carbon in UK grasslands. *Biogeosciences* 2021;18:605-620.
- Basir A, Tariq M, Alam M, Sattar A, Afridi K, Adnan M, Ali K, Ahmad I. Impacts of tillage, stubble management, and nitrogen on wheat production and soil properties. *Can. J. Soil Sci.* 2017;97:133-140.
- Kögel-Knabner I. The macromolecular organic composition of plant and microbial residues as inputs to soil organic matter. Soil Biol. Biochem. 2002;34:139-162.
- 15. Stewart C, Roosendaal D, Manter D, Delgado J, Del Grosso S. Interactions of stover and nitrogen management on soil microbial community and labile carbon under irrigated no-till corn. Soil Sci. Soc. Am. J. 2018;82:323-331.
- Urra J, Mijangos I, Lanzén A, Lloveras J, Garbisu C. Effects of corn stover management on soil quality. *Europ. J. Soil Biol.* 2018;88:57-64.
- 17. Hirzel J, Undurraga P, León L, Panichini M, González J, Carrasco J, Matus I. Canola production and effect on soil chemical properties in response to different residue levels from three biannual crop rotations. *Plant Prod.* Sci. 2021a; DOI.Org/10.1080/1343943X.2020.185114 2
- Hobbie SE, Eddy WC, Buyarski CR, Adair EC, Ogdahl ML, Weisenhorn P. Response of decomposing litter and its microbial community to multiple forms of nitrogen enrichment. *Ecol. Monogr.* 2012;82:389-405. doi:10.1890/11-1600.1
- Beres BL, Rahmani E, Clarke JM, Grassini P, Pozniak CJ, Geddes CM, Porker KD, May WE, Ransom JK. A Systematic Review of Durum Wheat: Enhancing Production Systems by Exploring Genotype, Environment, and Management (G × E × M) Synergies. Front. Plant Sci. 2020;11:568657.
- Doi: 10.3389/fpls.2020.568657

- 20. Soto S. Cereales: producción, precios y comercio exterior de trigo, maíz y arroz. Boletín de cereales, julio 2022. <u>https://www.odepa.gob.cl/publicaciones/boletines/boletin-de-cereales-julio-2022. 2022.</u> Consultado el 11 del 5 de 2023.
- Hirzel J, Retamal-Salgado J, Walter I, Matus I. Effect of soil cadmium concentration on three Chilean durum wheat cultivars in four environments. Archives Agron. Soil Sci. 2018;64:162-172.
- Doi: 10.1080/03650340.2017.1337892.
- Soil Survey Staff. Keys to Soil Taxonomy. 12th ed. Washington, DC.: USDA-Natural Resources Conservation Service. 2014.
- Sadzawka A, Carrasco MA, Grez R, Mora M, Flores H, Neaman A. Métodos de analisis recomendados para los suelos de Chile. Revision 2006. Serie Actas-Instituto de Investigaciones Agropecuarias. 2006. 164 p.
- SAS Institute. Usage and reference. Version 6. 501 p. SAS Institute, Cary, North Carolina, USA. 1989.
- 25. Chen X, Mao A, Zhang Y, Zhang L, Chang J, Gao H, Thompson ML. Carbon and nitrogen forms in soil organic matter influenced by incorporated wheat and corn residues. Soil Sci. Plant Nut. 2017; DOI:10.1080/00380768.2017.1359797.
- 26. Collins S. Residue composition influences nutrient release from crop residues. Unpublished thesis, Doctor of Philosophy. The University of Western Australia. 2009. https://researchrepository.uwa.edu.au/en/publications/residu e-composition-influences-nutrient-release-fromcrop-residue.
- 27. Kumar M, Kundu DK, Ghorai AK, Mitra S, Singh SR. Carbon and nitrogen mineralization kinetics as influenced by diversified cropping systems and residue incorporation in Inceptisols of eastern Indo-Gangetic Plain. Soil Till Res. 2018;178:108–117.
- 28. Selim MM. A review of advantages, disadvantages and challenges of crop rotations. Egyptian J. Agron. 2019;41:1-10.
- Pandiaraj T, Selvaraj S, Ramu N. Effects of crop residue management and nitrogen fertilizer on soil nitrogen and carbon content and productivity of wheat (*Tritucum aestivum L.*) in two cropping systems. J. Agr. Sci. Tech. 2015;17:249-260.
- 30. Peoples MB, Swan AD, Goward L, Kirkegaard JA, Hunt JR, Li GD, Schwenke GD, Herridge DF, Moodie M, Wilhelm N, Potter T, Denton MD, Browne C, Phillips LA, Fayaz D. Soil mineral nitrogen benefits derived from legumes and comparisons of the apparent recovery of

legume or fertilizer nitrogen by wheat. Soil Res. 2017;55:600-615.

- Plaza-Bonilla D, Nogué-Serra I, Raffaillac D, Cantero-Martínez C, Justes É. Carbon footprint of cropping systems with grain legumes and cover crops: A case-study in SW France. Agric Syst. 2018;167:92-102.
- 32. Kumar P, Krishna K, Subbabhat M, Sekhar C, Kumar N, Prasad C, Singh U, Singh S. Grain legume inclusion in cereal-cereal rotation increased base crop productivity in the long run. *Experimental Agriculture*. 2020;56(1):142-158.
- 33. Sarker JR, Singh BP, Fang Y, Cowie AL, Dougherty WJ, Collins D, Dalal C, Singh K. Tillage history and crop residue input enhanced native carbon mineralization and nutrient supply in contrasting soils under long-term farming systems. Soil Till. Res. 2019;193:71-84.
- 34. Taveira CJ, Farrell RE, Wagner-Riddle C, Ferrari PV, Deen B, Congreves KA. Tracing crop residue N into subsequent crops: Insight from long-term crop rotations that vary in diversity. *Field Crops Res.* 2020;255, 107904.
- 35. Angus JF, Kirkegaard JA, Hunt JR, Ryan MH, Ohlander L, Peoples MB. Break crops and rotations for wheat. Crop Pasture Sci. 2015;66:523-552.
- 36. De Stefanis E, Sgrulletta D, Pucciarmati S, Ciccoritti R, Quaranta F. Influence of durum wheat-faba bean intercrop on specific quality traits of organic durum wheat. *Biol Agric Hortic*. 2016;33:28-39.
- 37. Song Y, Li G, Lowrie R. Leaf nitrogen and phosphorus resorption improves wheat grain yield in rotation with legume crops in southeastern Australia. Soil Till. Res. 2021;209, 104978.
- 38. Hirzel J, Undurraga P, León L, González J, Carrasco J, Matus I. Bean production and soil chemical properties are affected by the application of different residue levels from three crop rotations. *Archives Agron.* 2021b;68:1205-1216.
- DOI: 10.1080/03650340.2021.1878155.
- Havlin JL, Tisdale S, Nelson WL, Beaton JD. Soil fertility and fertilizers. An introduction to nutrient management. 8^a ed. 2016. 520 p. Prentice-Hall, New Jersey, North Carolina, USA.
- Hirzel J (Ed). Fertilización de cultivos en Chile segunda edición aumentada y corregida. Libro INIA N°44. 2021. 568 p. Instituto de Investigaciones Agropecuarias. Chillán. Chile.
- Murage E, Voroney P. Distribution of organic carbon in the stable soil humic fractions as affected by tillage management. Can J Soil Sci. 2008;88:99-106. doi:10.4141/S06-059.

42. Zhao HL, Jiang YH, Ning P, Liu JF, Zheng W, Tian XH, Shi J, Xu M, Liang Z, Ghaffar A. Effect of different straw return modes on soil bacterial community, enzyme activities and organic carbon fractions. Soil Sci. Soc. Am. J. 2019;83:638-648.

doi:10.2136/sssaj2018.03.0101.

- 43. Takahashi T, Dahlgren RA. Nature, properties and function of aluminum–humus complexes in volcanic soils. Geoderma 2016;263:110-121.
- 44. Sommer R, Wall PC, Govaerts B. Model-based assessment of maize cropping under conventional and conservation agriculture in Highland Mexico. Soil Till. Res. 2007;94:83-100.
- 45. Rubio G, Scheiner J, Taboada M, Lavado R. Distribución de nitrógeno, fósforo y azufre en un cultivo de colza: Efectos sobre el ciclado de nutrientes. Cl. Suelo (Argentina) 2007;25(2):189-194.
- 46. Fageria NK, Moreira A, Moraes LAC, Moraes MF. Influence of lime and gypsum on yield and yield components of soybean and changes in

soil chemical properties. Commun. Soil Sci. Plant Anal. 2014;45:271-283.

- 47. Fageria N, Nascente A. Management of soil acidity of South American soils for sustainable crop production. Advances in Agronomy 2014;128:221-275.
- McDaniel PA, Lowe DJ, Arnalds O, Ping CL. Andisols. In: Huang, P.M., Li, Y., Sumner, M.E. (Eds.), Handbook of Soil Science, 2nd edition Vol. 1: Properties and Processes. CRC Press (Taylor & Francis), Boca Raton, FL. 2012; p. 29-48.
- 49. Thomas GA, Dalal RC, Standley J. No-till effects on organic matter, pH, cation exchange capacity and nutrient distribution in a Luvisol in the semi-arid subtropics. Soil Till. Res. 2007;94:295-304.
- Schneider MPW, Scheel T, Mikutta R, van Hees P, Kaiser K, Kalbitz K. Sorptive stabilization of organic matter by amorphous Al hydroxide. Geochim. Cosmochim. Acta. 2010;74:1606-1619.